# BI-DIRECTIONAL SINGLE CHANNEL INTEGRATED TAP MONITORS

## **BTMS Series**

## **Product Description**

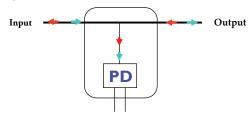
Oplink's Single Channel Bi-directional Integrated Tap Monitor (BTMS) is a hybrid component that integrates a flat spectral response of a thin-film tap with a high sensitivity PIN photodiode for power monitoring applications. The Bi-directional feature allows power monitoring from both input and output ports. BTMS minimizes component assembly costs and module footprint while increasing module design efficiency by facilitating fiber management.

The BTMS integrates the functionality of an optical coupler and a photodiode while delivering low insertion loss and low dark current with high temperature stability over a wide wavelength range. It is compact and easy to mount on a PCB board for module and network system use. Applications include DWDM channel power monitoring, optical network switching/protection monitoring, re-configurable optical add/drop multiplexers systems.

Oplink can provide customized designs to meet specialized feature applications. Also, Oplink offers modular assemblies that integrate other components to form a full function module or subsystem.



## **Functional Diagram**



## **Performance Specification**

Parameters			Specification		Unit
Operating Wavelength Range			1260~1360	1510~1610	mm
Through	Insertion Loss (@ $\lambda_{op'}$ , $T_{op'}$ , All SOP, exclude connector) $2\%$		≤ 0.4 ≤ 0.6 ≤ 0.9		dB
	Polarization Dependent Loss		≤ 0.1		dB
	Return loss (exclude connector)		≥ 45		dB
Tapped Monitoring	Responsivity (relative to nominal power at input port)	2% 5% 10%	10~23 26~59 52~110	14~25 35~65 70~120	mA/W
	Responsivity Polarization Dependence		≤ 0.1		dB
	Uniformity [1]		≤ 0.5		dB
PD	PD Dark Current (@ 70°C, -5V bias)		≤ 10		nA
	Bandwidth (50 ohm, 5V, -3dB)		≥ 0.5		GHz
	Reverse Voltage		≤ 20		V
	Forward Current		≤ 5		mA
Conditions	Input Optical Power	2% 5% 10%	≤ 21 ≤ 16 ≤ 12		dBm
	Operating Temperature Range (<85%RH, Non-condensing)		0 to +70		℃
	Storage Temperature Range (<85%RH, Non-condensing)		-40 to +85		°C
Fiber Type			SMF-28		

## **Features**

- 2-/3-pin Package Easily Mounted on a PCB
- Flat and Broad Operating Wavelength Range
- Low Insertion Loss and PDL
- Low Dark Current
- Various Tap Ratios Available
- High Temperature Stability with Hermetically Sealed Photodiode
- Monitor Optical Signal from One Both Input and Output

## **Applications**

- EDFAs and Raman amplifiers
- Add/Drop and optical protection monitoring
- ♦ DWDM/CWDM systems

Notes: [1] Excluding connectors.





## BTMS SERIES

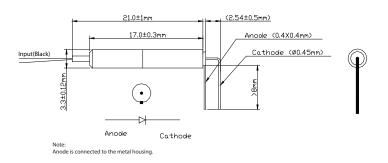
#### **Mechanical Drawing / Package Dimensions** (dimension in mm)

## Standard Package (P1, Bare Fiber or Loose Tube)

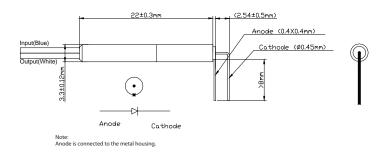
## output input φ0.45 mm Lead, ≥12mm

Pin 2: Cathode Pin 3: Case Ground

## Miniature Package (P2, Bare Fiber)

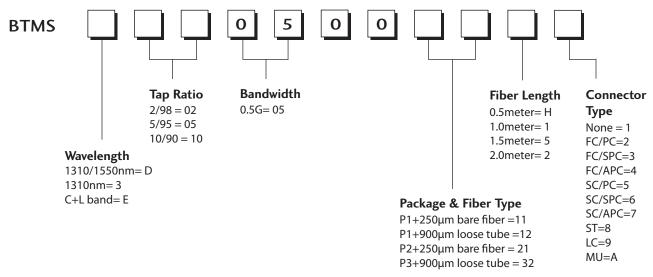


## Miniature Package (P3, Loose Tube)



## **Ordering Information**

Oplink can provide a remarkable range of customized optical solutions. For detail, please contact Oplink's OEM design team or account manager for your requirements and ordering information (510) 933-7200.



### RoHS:

1. Add "G" to the end of the above PN for RoHS 6 Requirement.